

Prepared for the:

# **2018 Annual Report City of Richmond Heights**









**By the: Department of Public Works** 





March 18, 2019

The Honorable David H. Roche City of Richmond Heights 26789 Highland Road Richmond Heights, Ohio 44116

Dear Mayor Roche,

As Director of Public Works, I am pleased to submit the 2018 Annual Report for the City of Richmond Heights. Our work within the communities focuses on addressing the infrastructure needs of the sewer collection system, as well as meeting Ohio EPA goals. Our goal is to provide a high level of service in a cost-effective manner by striving to improve our efficiency throughout the County. We continue to maintain a second maintenance shift to reduce overtime, which also allows us to work more efficiently in areas where normal workday traffic would be problematic.

This report is a detailed overview of the work completed within your municipality in the past year and is organized as follows:

- Overview
- Sewer Collection System Jet Cleaning and Television Inspection Summaries
- Plan Approvals Summary
- Service Program Summary
- Community Operating and Capital Expenses

The County is now emailing the annual reports, which are also available on our website at: <a href="http://publicworks.cuyahogacounty.us/en-US/Sewer-Maintenance-Services.aspx">http://publicworks.cuyahogacounty.us/en-US/Sewer-Maintenance-Services.aspx</a>

My staff is available to meet with you at your convenience should you wish to discuss this report or any of the services that our department provides.

On behalf of the entire Cuyahoga County Department of Public Works, we are pleased and grateful for the opportunity to be of service to you and your community.

Respectfully submitted,

Michael W. Dever, MPA Director of Public Works

Cc: (with attachments)

Don Kerniskey, Service Director Lee Courtney, P.E., P.S., Engineer

### **Table of Contents**



Overview	1
Appendix Description	8
Sanitary Fleet Facts	9
Community Streets Cleaned	A-1
Community Streets Televised	A-2
Plan Approval Status	A-3
Service Report Summary	A-4
Community Operating Expenses	A-5
Community Capital Expenses	A-6
Contact Information	Rear Folio



#### **OVERVIEW**



Established in 1919, the office of the Cuyahoga County Sanitary Engineer was created to provide administrative authority in matters of wastewater, storm water, and water supply management. In 2012, the Sanitary Engineering Division (formerly CCSE) became a part of the Cuyahoga County Department of Public Works (CCDPW), and now operates under County Executive Armond Budish.

The Sanitary Division's focus is on the maintenance and repair of aging sewer lines, sewer system needs assessment, engineering feasibility studies, and other

infrastructure-related issues. These areas all have a direct impact on commercial and residential development, job creation, and expanding the tax base in the communities served by the Department of Public Works. Furthermore, the Sanitary Division is a major source of technical information for communities (mayors, municipal engineers, and service directors), which provides them with guidance for making infrastructure decisions within their community. The Sanitary Division has considerable experience in the maintenance, repair, and rehabilitation of sanitary and storm sewer systems, as well as significant expertise with respect to the operation and maintenance of pump stations and wastewater treatment plants.

The Sanitary Engineering Division of Public Works currently operates in 38 communities by agreement. Pursuant to such agreements, the Sanitary Division maintains more than 1,200 miles of sanitary sewers and 1,100 miles of storm sewers, operates 63 sewage-pumping stations, and maintains two wastewater treatment plants. Working in cooperation with the Ohio Environmental Protection Agency (Ohio EPA), the Northeast Ohio Regional Sewer District (NEORSD), the Cuyahoga County Board of Health (CCBH), and the various communities, the Sanitary Division works to maintain water quality. This is done through the construction of new sanitary sewers, maintenance of existing sewer systems, and the investigation and remediation of illicit discharges (sanitary sewage which is improperly discharged into storm sewers).

All funds used for operation, maintenance, rehabilitation, and repair of the sewerage system are generated through fees and assessments. (Funding is not via the County's General Fund to perform these activities.)

The Department of Public Works has been in the forefront of regionalism efforts within the County. With services provided to more than half of the County's 59 communities, the Sanitary Division continues to maintain reasonable rates and improve infrastructure throughout the area.





#### **GOALS**

The Sanitary Engineering Division of Public Works has three (3) major goals:



- 1. Operate and maintain the sanitary sewerage systems to assist the communities in meeting the goals and objectives of the EPA Capacity Management Operation and Maintenance (CMOM) guidelines.
- 2. Provide guidelines for design and construction through the County's "Uniform Standards for Sewerage Improvements" and "Rules and Regulations."
- 3. Issue sewer connection permits and provide construction inspection for new sanitary sewers and new connections to existing sanitary sewers.

The goals of the Sanitary Engineering Division with respect to the maintenance and repair of sewers are accomplished through the activities of our three main Sanitary Division groups working together: Maintenance Services; Engineering & Construction Services; and, Administrative Services.

#### **MAINTENANCE SERVICES**

- Reduction of the number of flooded basements by maintaining existing capacity in the collection systems, minimize the inflow/infiltration of storm water to the sanitary system, and evaluate the structural integrity of the sewerage system;
- Optimization of maintenance efficiency to reduce operating costs and provide more available funds for capital improvement projects and repairs;
- Operation of wastewater treatment plants in compliance with the National Pollution Discharge Elimination System (NPDES) permit parameters;
- Maintenance and inspection of the existing collection system to achieve EPA CMOM maintenance goals;
- Operation and maintenance of pumping stations;
- Performance of Illicit Discharge Detection and Elimination Services





#### **ENGINEERING AND CONSTRUCTION SERVICES**

- Preparation of Task Orders for repairs and rehabilitation;
- Plan review and approval of all new sewer improvements within the County service area;
- Performance of engineering analyses (required for operation of facilities and the collection system);
- Capital improvement planning;
- Construction management and inspection;
- Provision of guidelines for new construction through use of the CCDPW *Uniform Standards for Sewerage Improvements*;
- Provision of infrastructure needs assessment for communities;
- Project design;
- Construction inspection of new wastewater collection systems within the county service area; and,
- Record keeping of as-built plans and test tee locations.



#### **ADMINISTRATIVE SERVICES**

- Issuance of connection permits;
- Maintenance of Record Drawings;
- Provision of Geographical Information Systems (GIS) for development and implementation;
- Fiscal oversight of annual operating budget and capital improvement budget;
- Administration of Grants and loans; and,
- Licensing and permitting of more than 200 contractors.

#### **SUMMARY OF COUNTY-WIDE MAINTENANCE SERVICES**

#### Sewers

- High-pressure jetting of sewers in the right-of-way, approximately 304 miles of sewers in 2018;
- Point repairs of sewers, force mains, and structures; 3,443 construction visits;
- Cleaning of service laterals, including emergency maintenance and 24-hour on-call team for resident issues;
- TV inspection of approximately 259 miles of sewers to provide condition ratings, failures and/or deficiencies;
- I/I investigation and remediation, 485 visits;
- Implementation of preventative maintenance and upgrades to treatment plants and pumping stations, as well as the provision of licensed operators to monitor the condition of those facilities.





The Maintenance Services Department provides a full-service program to clean sewers, provide National Association of Sewer Service Companies (NASSCO) Pipeline Assessment Certification Program (PACP) condition ratings of sewers, maintain the structural integrity of the sewer systems, and perform repairs on sanitary and storm sewers. The objective of the program is the cleaning of all sanitary sewers every three years and performing video inspection every six years. This time line is well within the NEORSD's "Best Management Practices" guidelines.

#### House Lateral Services

The Maintenance Services House Lateral Service Department cleaned 8,847 house connections in 2018. The goal is to alleviate sewer back-ups by clearing blocked mains and cleaning service connections to restore sewer capacity.

The House Lateral Service Department also performs flow monitoring for Inflow and Infiltration (I&I) analysis, dye testing, smoke testing, and lateral sewer inspection to identify I&I sources and locations of illicit discharges. The Department works with the communities, the Ohio EPA and the NEORSD to protect local waterways.

#### Pumping Stations

The County operates 63 pumping stations throughout the 38 communities pursuant to the maintenance agreements. A Supervisory Control and Data Acquisition (SCADA) system monitors the stations. The system provides alarms and operational status through a central computer, providing 24-hour monitoring. New pump stations are added to the SCADA system as they come on-line. Our maintenance staff consists of experienced operators and technicians enabling us to repair most problems in-house, therefore keeping costs down. Their preventive maintenance program and dedication to the job has reduced emergency call-outs and overflows.





#### WASTEWATER TREATMENT PLANTS

The County operates two package wastewater treatment plants. The standards for each facility are set by the Ohio EPA through a National Pollution Discharge Elimination System (NPDES) permit. The support staff consists of wastewater operators, licensed by the Ohio EPA, who monitor the conditions of the plants and make necessary process adjustments to meet the requirements of each NPDES permit.



#### CAPACITY, MANAGEMENT, OPERATION, AND MAINTENANCE PROGRAM (CMOM)

The CMOM Program is a set of "best management practices" that have been developed by the industry and are applied over the life cycle of the sewer collection system. It is these general practices that are taken into consideration when a system is being reviewed by a federal or state agency. Improvement and recommendations are provided by the agencies based on deficiencies identified in the sanitary sewer system.

We continue to work with the NEORSD (through their community discharge program) and with the Ohio EPA to ensure that our Sanitary Division's best practices meet the CMOM goals.







#### **SUMMARY OF ENGINEERING & CONSTRUCTION SERVICES**

The Engineering and Construction Services Departments provide technical services to the communities including, but not limited to, capital project planning, grant and loan administration, design engineering, construction management, as well as inspection of sanitary and storm sewers, pump stations, and wastewater treatment facilities.

The sewer repair and rehabilitation program is managed by in-house personnel. A Sanitary Division engineer is assigned to each community to provide an individual contact for sewer related issues. Under the existing sewer maintenance agreements (based on video inspection information and requests from the communities), the County issues Task Orders for repair and rehabilitation by our forces, supplemented by two third-party contractors.

In 2018, on behalf of member communities, design plans were reviewed for nearly 50 construction projects. The Sanitary Engineering Division also coordinates and analyzes the results of field testing and flow monitoring to detect and eliminate storm water inflow/infiltration (I/I) from the sanitary sewer system and illicit discharges to the storm sewer system. Record drawings are prepared, scanned, and filed for record keeping. Information on new sewers and service connections are provided to our IT personnel for incorporation into the County's Geographical Information System (GIS).

The Sanitary Engineering Division and the Construction Department also oversee capital construction projects, including the development of financial packages in the form of grants and loans obtained from the State of Ohio. These funds are utilized for lining, repairing, replacing, and rehabilitating existing sanitary and storm sewerage systems.

The Construction staff provides inspection of all new sanitary sewers and for the connection of service laterals to existing sewers. The Inspectors ensure that projects are constructed in conformance to design plans, specifications, and the County's "Uniform Standards."





#### **SUMMARY OF ADMINISTRATIVE SERVICES**

#### PERMITS

In the 38 communities, pursuant to the sewer maintenance agreements, Administrative Services major functions include issuance of Sewer Connection Permits and the registration of licensed and bonded contractors. These contractors are then able to obtain connection permits and install sanitary sewers within the member communities. The Sanitary Division also maintains permanent records of sewer construction projects and provides information to all County departments, municipalities, engineering firms, contractors, and the public.

#### Information Technology

Information Technology (IT) provides computer and analytical support to internal end-users and to the communities serviced by the CCDPW. IT is responsible for the design, implementation, and maintenance of our Geographical Information System (GIS), other relational database systems, and guiding data acquisition tasks throughout the CCDPW. The GIS mapping program catalogues the location of sewer systems and performs analysis on spatial data. This information supports the planning, design, and maintenance of sewer systems, and ensures user fees are appropriately assessed and collected. Furthermore, the mapping program features access to information regarding permits that are on record.



Our Geographical Information System is continually being updated and expanded to include information on repair and rehabilitation activities as well as system maintenance and inspection activities. Information shared is between the County, member communities. and NEORSD to improve services and foster collaboration.

#### FINANCE

The Finance Department provides support services to various units within the CCDPW. Automated cost accounting programs and systems ensure accurate tracking and monitoring of expenditures, revenues, rate structures, and other data that provide financing for capital projects and operational budgets. All systems and programs are operated under generally accepted accounting principles. The CCDPW oversees an annual storm and sanitary sewer operating budget of more than \$17 million. Finance is responsible for accounts receivable, accounts payable, cost accounting, audit, inventory control, capital project financing, purchasing, and sewer assessment revenue management for member communities.

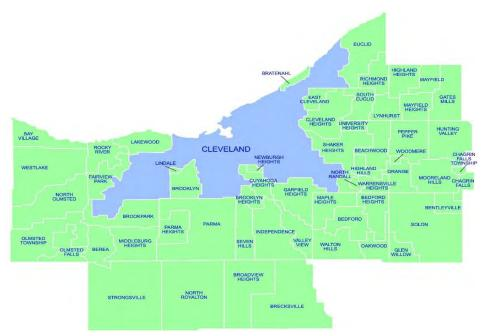


#### **Appendix Description\***

The following appendices contain a variety of reports representing the services provided to member communities in 2018. The CCDPW follows a manhole-to-manhole, sewer segment-based accounting method for jet cleaning and TV (video) inspection maintenance services. The first two appendices contain listings of the collection system cleaned and inspected for the year by street. The next appendix lists the plan approvals for the more significant projects submitted to, reviewed and approved by the Engineering Department during the year for your community. Smaller review services such as house connections or ongoing, intermittent review of large multi-phase projects spanning several years of development are not shown on this report. The final appendices provide a breakdown of services including house visits, inflow/infiltration studies, construction activity, operating expenses, and capital project costs contracted for the community.

This annual report along with a map showing areas where collection system mainlines were jet cleaned and TV inspected, and locations where construction crew activities (e.g., house visits, and where house lateral connections needed to be cleaned or inspected) were provided, is available on our website at <a href="http://publicworks.cuyahogacounty.us/en-US/Sewer-Maintenance-Services.aspx">http://publicworks.cuyahogacounty.us/en-US/Sewer-Maintenance-Services.aspx</a>. Adobe Corporation's free reader software is required and can be downloaded from <a href="http://www.adobe.com">www.adobe.com</a>.

\* Please note: These appendix reports are provided only to communities for which specific services are provided by the CCDPW. For example, if regularly scheduled mainline cleaning service is not provided for your community, a map was not produced. Similarly, if project review or capital project management services are not provided for your community, then there is also no corresponding report. Furthermore, certain specific member communities are provided limited maintenance only on County improvement mainlines and/or facilities.





### **SANITARY FLEET FACTS**

### THE POWER OF REGIONALISM







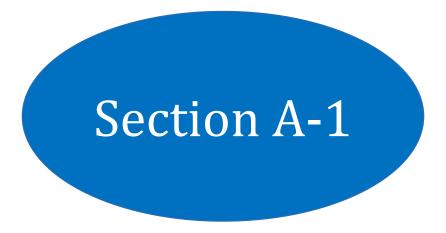
Current vehicles & equipment	Quantity
House Trucks	12
Specialized Plate Truck & specialized vehicles for catch basin repair	5
Combination Jet-Vac & Straight Jet Trucks	12
TV Camera Trucks	7
Backhoes, Mini Excavators & Rubber Wheel Loader	10
Class 5 Dump Trucks	3
Construction trucks	7
1 ton trucks for pump station service	5
43,000 to 53,000 GVWR single-axle dump trucks	3
58,000 to 60,000 GVRW tandem axle dump trucks	8
Class 550 with crane for pump station service	2
20-25 ton trailers	10
Small Trailers	12







### Community Streets Cleaned\*



\*No service provided if section is blank

### **Collection System Jet Cleaning**

### **Richmond Heights**

SANITARY	Street Count: 47	
STREET	# of segments	Jet Ft
AEC PARKWAY	5	1,759
ANTHONY STREET	4	824
AUSTEN LANE	3	1,202
CELESTA DRIVE	4	700
CHARDON ROAD	1	300
CRANLEIGH COURT	1	375
CURTIS WRIGHT BOULEVARD	11	2,063
CYNTHIA COURT	7	676
DICKENS DRIVE	4	1,100
DONALD AVENUE	6	1,184
DOUGLAS BOULEVARD	10	2,381
DUMBARTON BOULEVARD	8	1,324
EDGEWOOD ROAD	10	2,262
FOXLAIR TRAIL	8	1,908
FOXWYNDE TRAIL	6	1,384
GERALDINE AVENUE	7	1,850
GLEETEN ROAD	7	1,861
HABERSHAM LANE SOUTH	1	150
HIGHLAND ROAD	34	8,810
HILLARY LANE	16	2,883
KAREN ISLE DRIVE	1	300
KENBRIDGE DRIVE	4	728
KIPLING COURT	4	790
LINDSEY LANE	11	2,148
LINDSEY OVAL	2	232
LOXLEY DRIVE	2	794
MARRUS CIRCLE	1	400
MARRUS LANE	4	1,135
MEADOWLANE DRIVE	10	2,553
MONTICELLO BOULEVARD	15	4,485
PIERSON DRIVE	4	1,263
QUEENSBORO DRIVE	2	571
RACHEL LANE	4	573
RADFORD DRIVE	6	1,465
RICHMOND PARK EAST DRIVE	1	314
RICHMOND PARK WEST DRIVE	9	1,783
RICHMOND ROAD	27	5,976
SNAVELY ROAD	10	2,089
STACY COURT	2	470

### **Collection System Jet Cleaning**

### **Richmond Heights**

#### **SANITARY**

STREET		# of segments	Jet Ft
STEVENSON STREET		7	1,740
TALLY HO LANE		1	264
THACKERAY TRAIL		5	1,000
TREBISKY ROAD		10	2,161
WILKES LANE		1	200
WILSON MILLS ROAD		12	2,758
WORDSWORTH COURT		2	527
	SANITARY TOTAL:	310	71,715

<u>51.51</u>	Street count. 30	
STREET	# of segments	Jet Ft
ANTHONY STREET	3	650
AUSTEN LANE	6	1,192
BRUSH ROAD	1	291
CARY JAY BOULEVARD	1	315
CELESTIA DRIVE	5	1,352
CHARDON ROAD	1	300
CHELFORD ROAD	1	5
DICKENS DRIVE	4	852
DONALD AVENUE	9	2,363
EAST GROVELAND ROAD	1	280
EDGEWOOD ROAD	7	2,642
ELAINE STREET	2	398
FOXLAIR TRAIL	4	1,197
GERALDINE AVENUE	9	2,289
GLEETEN ROAD	6	1,588
HARRIS ROAD	3	1,493
HIGHLAND ROAD	3	377
HILLARY EASEMENT	1	245
HILLARY LANE	15	3,145
HILLCREST DRIVE	1	289
KAREN ISLE DRIVE	1	295
KARL DRIVE	1	297
KIPLING COURT	2	400
LINDSEY EASEMENT	1	320
LINDSEY LANE	6	1,371
LINDSEY OVAL	1	100
MEADOWLANE DRIVE	6	1,346

### **Collection System Jet Cleaning**

#### **Richmond Heights**

#### **STORM**

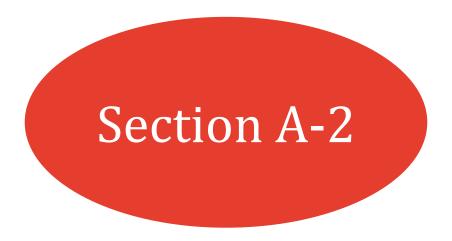
STREET	#	of segments	Jet Ft
MONTICELLO BOULEVARD		10	2,821
NORTH HILLARY LANE		1	213
ORCHARD GROVE DRIVE		2	400
RACHEL LANE		4	759
RICHMOND ROAD		5	1,033
RUSHMORE DRIVE		1	105
SNAVELY ROAD		6	1,288
STEVENSON STREET		1	275
THACKERAY TRAIL		6	1,058
	STORM TOTAL:	137	33,344

**GRAND TOTAL:** 

447

105,059

### Community Streets Inspected\*



\*No service provided if section is blank

### **Collection System TV Inspection**

#### **RICHMOND HEIGHTS**

SANITARY	Street Count: 43	
STREET	# of segments	TV FT
AEC PARKWAY	5	1,759
ANTHONY STREET	1	821
AUSTEN LANE	1	1,202
CELESTA DRIVE	4	702
CHARDON ROAD	1	261
CRANLEIGH COURT	1	380
CURTIS WRIGHT BOULEVARD	11	2,063
CYNTHIA COURT	1	496
DICKENS DRIVE	1	1,111
DONALD AVENUE	1	2,331
DOUGLAS BOULEVARD	1	2,410
EDGEWOOD ROAD	5	2,672
FOXLAIR TRAIL	1	1,474
FOXWYNDE TRAIL	1	2,797
GERALDINE AVENUE	1	2,125
GLEETEN ROAD	1	1,880
HIGHLAND PLACE COURT	6	977
HIGHLAND ROAD	22	5,356
HILLARY LANE	1	2,916
KAREN ISLE DRIVE	1	301
KENBRIDGE DRIVE	4	730
KIPLING COURT	1	767
LINDSEY LANE	1	2,093
LINDSEY OVAL	1	230
LOXLEY DRIVE	1	798
MARRUS LANE	1	896
MEADOWLANE DRIVE	1	2,587
MONTICELLO BOULEVARD	8	4,805
NORTH HILLARY OVAL	1	187
PIERSON DRIVE	3	1,964
QUEENSBORO DRIVE	1	577
RACHEL LANE	1	103
RADFORD DRIVE	2	305
RICHMOND PARK WEST DRIVE	1	1,904
RICHMOND ROAD	2	5,157
SNAVELY ROAD	8	2,240
STACY COURT	1	474

### **Collection System TV Inspection**

#### **RICHMOND HEIGHTS**

#### **SANITARY**

STREET		# of segments	TV FT
STEVENSON STREET		1	1,760
THACKERAY TRAIL		1	1,055
TREBISKY ROAD		5	1,248
WILKES LANE		1	14
WILSON MILLS ROAD		1	2,926
WORDSWORTH COURT		1	528
	<b>SANITARY TOTAL:</b>	115	67,382

<u>STORM</u>	Street Count: 41	
STREET	# of segments	TV FT
ANTHONY STREET	5	1,046
AUSTEN LANE	5	1,044
CARY JAY BOULEVARD	1	246
CELESTIA DRIVE	3	408
DICKENS DRIVE	4	855
DONALD AVENUE	10	2,975
DUNDEE DRIVE	1	31
EDGEWOOD DRIVE	2	192
ELAINE STREET	3	467
FOXLAIR TRAIL	5	965
GERALDINE AVENUE	10	2,485
GLEETEN ROAD	8	2,303
HARRIS ROAD	6	1,851
HIGHLAND ROAD	4	700
HILLARY LANE	17	3,178
HILLCREST DRIVE	1	289
HORIZON DRIVE	1	304
JEANNETTE DRIVE	1	302
KAREN ISLE DRIVE	1	301
KARL DRIVE	1	298
KIPLING COURT	2	401
LINDSEY EASEMENT	2	561
LINDSEY LANE	5	1,157
LINDSEY OVAL	1	91
LOGANBERRY DRIVE	1	100
MEADOWLANE DRIVE	6	1,471
MONTICELLO BOULEVARD	11	3,280

### **Collection System TV Inspection**

#### **RICHMOND HEIGHTS**

#### **STORM**

STREET		# of segments	TV FT
ORCHARD GROVE DRIVE		3	512
RACHEL LANE		2	644
RICHMOND ROAD		5	299
RUSHMORE DRIVE		1	105
RUTH ELLEN DRIVE		2	151
SKYLINE DRIVE		1	164
SNAVELY ROAD		8	1,596
STEVENSON STREET		1	55
STONEY RIDGE LANE		4	320
SUNSET DRIVE		2	265
SWETLAND BOULEVARD		1	40
THACKERAY TRAIL		6	991
TREBISKY ROAD		1	567
WHITEWAY DRIVE		5	903
	STORM TOTAL:	159	33,913
	GRAND TOTAL:	274	101,295

### Plan Approvals\*

Section A-3

\*No service provided if section is blank

### **Richmond Heights Plan Approvals**

Project ID	Project Name	Approval Date
17-049 (1)	Dollar General	23-Jan-2018

### Service Program Summary\*

Section A-4

#### **City of Richmond Heights**

#### <u>Type</u> <u>Community Total</u>

Sanitary Sewers 227,534 Feet Manholes 1,050 (Approximately)

#### **2018 Service Program**

<u>Program</u>	2018 Activity
1) High Pressure Jet Cleaning Sanitary – 71,715 Feet Storm – 33,344 Feet	105,059 Feet
2) House Service	293 Calls
3) Television Inspection Sanitary – 67,382 Feet Storm – 33,913 Feet	101,295 Feet
4) Construction Activities	251 Job(s)
5) Dye Testing	245 Test(s)
6) Construction Permits Issued (Commercial) (Residential)	3 44
7) Plan Approvals	1 Plan(s)
8) Construction Inspection a) Main Lines Inspected b) Public R.O.W. Service Laterals c) Commercial/Residential Service Laterals	- Feet - Feet 3,259 Feet
9) Catch Basins Cleaned	45

### Community Operating Expenses\*

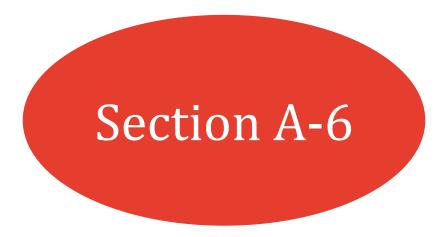
Section A-5

#### **City of Richmond Heights**

#### **2018 Operating Expenses**

Activity	Cost
Maintenance of Sanitary Sewerage Systems	\$1,062,216
Pump Station Operation and Maintenance	\$127,700
Waste Water Treatment Plant Maintenance	\$ 0
Engineering and/or Inspection	\$88,806
Capital Expenses (See Section A-6 if any)	\$123,045
Total Operating Expenses:	\$1.401.767
	Maintenance of Sanitary Sewerage Systems  Pump Station Operation and Maintenance  Waste Water Treatment Plant Maintenance  Engineering and/or Inspection

### Community Capital Expenses\*



#### **City of Richmond Heights**

#### **2018 Capital Expenses**

Backflow Reimbursement	\$ 1,500
Oak Royal Boulevard Force Main Repair	\$ 32,351
Scottish Highlands Debt Service	\$ 89,194

Total Capital Expenses: \$ 123,045

#### **CONTACT INFORMATION**

Cuyahoga County Department of Public Works 6100 West Canal Road Valley View, OH 44125

> Email: Publicworks@cuyahogacounty.us Website: Publicworks.cuyahogacounty.us

Michael W. Dever, MPA	Director of Public Works
David E. Marquard, P.E.,P.S	.Design & Construction Administrator
Michael W. Chambers, CPA	Finance & Operations Administrator
Brian Stapleton	Deputy Chief of Maintenance
Bryan J. Hitch	Sewer Maintenance Superintendent
Hugh Blocksidge P.E	Chief Engineer Sewer Operations



#### **Department of Public Works Administrative Headquarters** 2079 East Ninth Street- 5th Floor Cleveland, Ohio 44115

Dispatch Office		(216) 443-8201
Dispatch Email	PWDispatch@d	uyahogacounty.us
Administration		(216) 348-3867
Inspection & Permits		(216) 443-8209
Sewer Maintenance	Gary Green, Senior Supervisor	(216) 443-8225
Sewer Maintenance	John Gribble, Senior Supervisor	(216) 443-8227
Lateral Services	Suzanne Britt, Supervisor	(216) 443-3553
Construction (EAST)	Dave Novak, Supervisor	(216) 348-4238
Construction (WEST)	Brandon Skufca, Supervisor	(216) 443-8226
Sewer Jetting	Tom Noy, Supervisor	(216) 348-3901
Televised Inspection	Todd Swindell, Supervisor	(216) 443-8224
Pump Station Operations	William Applegarth, Supervisor	(216) 443-8295
Sewer Maintenance	Don Cox, Supervisor	(216) 698-8482
Sewer Maintenance	Patrick Mauk, Supervisor	(216) 348-3849
Sewer Maintenance	Lyle Plummer, Supervisor	(216) 443-6174

## **Cuyahoga County Department of Public Works**

2079 East Ninth Street | Cleveland, OH 44115 | 216.348.3800

